



RIGI



### the ability to... ransform transcend enhance



Architectural Enhancements makes it easy to transform any ordinary home or office into a magnificent expression of personal style. We offer a wide selection of dentil and ornately embossed crown, casing, chair rail, and base mouldings to suit every taste and style. Our rosettes, plinth blocks, and corner blocks simplifly installation and reduces mitering. These traditionally styled mouldings offer a sense of warmth and nostalgia to any home. We also custom make patterns to fit your specific needs.

We mill our mouldings from top grade Poplar and Red Oak to ensure high quality merchandise. Mahogany, Maple, Cherry and Pine, along with many other species are also available on a special order basis. Careful attention is paid to ensure that only the finest products leave our facilities.

To view addtional products, please visit www.formouldings.com





ACD303 1" x 5 3/16" Carved Dentil & Rope Crown



**ACD210** 7/8" x 5 3/4" Egg & Dart / Leaf & Dart Crown



ACD213 7/8" x 5 3/4" Crown



ACD215 7/8" x 3 3/4" Egg & Dart Crown



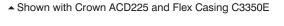
ACD225 1 3/8" x 7 5/16" Crown Dentil



ACD212 7/8" x 5 3/4" Leaf & Dart Crown



ACD216 7/8" x 3 3/4" Crown





ACD1761 1 1/4" x 7 5/16" Crown



ACD201 1 5/16" x 5 5/8" Crown Dentil



ACD1530 1 1/16" x 5 7/16" Crown



ACD205 1 3/16" x 3 3/4" Crown Dentil



• Shown with Crown ACD225, Chair Rail C5461A, Base BAS540 and Casing C3350E



**ACD306** 1 3/16" x 3 3/4" Carved Egg & Dart Crown



**ACD302** 1 5/16" x 5 5/8" Carved Egg & Dart Crown



ACD233 7/8" x 5 3/4" Crown



ACD230 7/8" x 5 3/4" Embossed Crown



ACD231 7/8" x 5 3/4" Embossed Sunburst Crown





ACD310 7/8" x 7" Embossed Egg & Dart, Leaf & Dart



ACD223 7/8" x 4 7/16" Crown



ACD1362 3/4" x 3 1/4" Crown



ACD1760 1 1/8" x 7 3/4" Crown



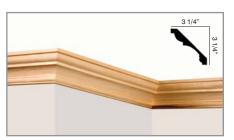
ACD1624 7/8" x 6 1/4" Embossed "Large Pearl" Crown



ACD226 7/8" x 5 1/8" Dentil & Sphere Crown



ACD217 7/8" x 4 1/2" Embossed Rope Crown



ACD1451 11/16" x 4 5/8" Crown



ACD409 7/8" x 5 3/4" Embossed Rope Crown



**ACD660** 2 1/4" x 7 7/16" 3 Pc. Carved Egg & Dart



ACD224 7/8" x 4 7/16" Embossed Barrel Crown



ACD234 1 3/8" x 7 5/16" Crown Dentil



**ACD326** 1 3/8" x 7 5/16" Carved Egg & Dart Crown

rown Mouldings add elegance to any home and give your living areas a warm, homey and luxurious feel. Our selection includes many different styles and sizes. Different species of wood include mahogany, maple, cherry, pine, oak and poplar which can be used to help enhance any room. Some of the different styles include traditional features such as dentil, egg and dart, acanthus leaf, rope and many more. Crown mouldings become the focal point of a room. Appreciate the beauty of the many styles that Architectural Enhancements offers.

# Base Mouldings



BAS576 3/4" x 4" Embossed Vine Base



BAS602 3/4" x 5" Embossed Pearl Base



BAS540 3/4" x 5" Base






**BAS274** 3/4" x 6" Embossed "Large Rope" Base



BAS276 3/4" x 4" Camelback Base



BAS278 3/4" x 4" Embossed Barrel Base



 Shown with Panel Moulding 9140 and Base EP7640

ase mouldings are used to enhance the area where your wall joins your floor. This item also joins your casing at a 90 degree angle. The base moulding generally is slightly thinner than the casing, allowing a more finished look. You can also use Plinths to help make the transition between the base and casing. The base moulding gives the room an impression of solidity, while protecting the walls from kicks, vacuum cleaners, furniture scrapes and bumps. Other terms that describe this moulding include baseboard or base trim. No matter what term you may use, base mouldings have been used in almost every room of every home that has been built since the 18th century. Influenced by the architectural design of the Greek and Roman periods. Base moulding not only serves function, but appearance as well.



**BAS604** 3/4" x 5" Embossed "Small Rope" Base



BAS277 3/4" x 6" Camelback Base



**BAS275** 3/4" x 4" Embossed "Large Rope" Base



Chair Tails



ACR240 7/8" x 2 3/4" Dentil Chair Rail



**ACR244** 7/8" x 2 1/2" Embossed Sunburst Chair Rail



ACR340 1" x 3 1/2" Ribbed Chair Rail



**ACR242** 3/4" x 2 1/2 Embossed Barrel Chair Rail



**ACR111** 9/16" x 1 1/8" Reeded Half Round Chair Rail



**ACD3460** 1 5/16" x 4 3/4" Valance and Rope Embossed Chair Rail

Shown with C5403L

hair rails have both a decorative and practical function. Applied to a wall anywhere from 24 to 48 inches from the floor, they are a beautiful accent to the room, running horizontally to form a wainscot look.

The practical application is that they can be positioned to prevent items from hitting your wall and damaging the finish. Esthetically, they serve to make rooms appear larger by making a break between the upper and lower part of the wall. Chair rail mouldings come in many different styles. Some of the more popular styles are Egg and Dart, Reeded, Rope and Pearl mouldings. Architectural Enhancements carries many different styles to accommodate almost any situation.



ACR241 7/8" x 3 1/4" Embossed Egg & Dart Chair Rail



ACR401 1" x 4" Chair Rail

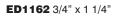


ACR341 7/8" x 3 1/4" Embossed Rope Chair Rail



### Panel Mouldings







EP9140 5/8" x 1 9/16"





ED1111 11/16" x 1 3/16"



**EP8060** 1/2" x 3/4"

ER9074

3/8" x 7/8'



EP9205 1 3/16" x 2"

EV9110 7/16" x 1 1/8"



anel Mouldings come in many different styles like Egg and Dart, Pearl, Barrel and Bead, and Rope. » ▲ Shown with Panel 9140 and Chair Rail C5510S

Panel Moulding is used to frame sections of walls to create a beautiful, sophisticated look. You should consider the scale of your room as well as baseboards, crowns and or chair rail styles when choosing a Panel Moulding. Use panel mouldings and corners to instantly and easily create frames on walls and ceilings. We carry panel mouldings in poplar, mahogany, cherry, maple and oak. Panel mouldings are also used to enhance flat panel doors to give them a much richer appearance.

asing moulding are used to surround both doors and windows. Although this application is practical in nature, our casing line is used to bring beauty into your home. A vast selection of different profiles, along with many additional enhancements in the many species including mahogany, maple, cherry, pine, oak and poplar, will allow you to decorate your home to give you many years of enjoyment from these beautiful mouldings.



ACS470 3/4" x 4" Embossed "Barrel & Pearl" Casing



**\$270** 3/4" x 4" Casing Shown with Rosette ROS293 13/16" x 4 1/4" **Bullseye Rosette** 



ACS260 3/4" x 3 1/4" **Reeded Casing** Shown with Rosette ROS290 13/16" x 3 1/2" Bullseye Rosette



ACS367 3/4" x 3 1/4" Embossed "Large Pearl" Casing

S267 3/4" x 3 1/4" Casing

S243 1 1/8" x 3 1/8 Casing

ACS267 3/4" x 3 1/4" Embossed Rope Casing

ACS165 3/8" x 1 1/2" Pearl Camelback Trim

5/8" x 2 1/2" Embossed Barrel

S265 3/4" x 3 1/4" Casing

**S265** 3/4" x 3 1/4" Casing Shown with Rosette ROS290 13/16" x 3 1/2" Bullseye Rosette




ACS255 5/8" x 2 1/2" Reeded / Fluted Reversible Shown with Rosette ROS290-275 13/16" x 2 3/4" Bullseye Rosette



ACS370 3/4" x 4" Embossed "Large Pearl"



Available as: ACS452 5/8" x 2 1/4" or ACS466 5/8" x 2 1/2" Embossed "Small Rope"



Available as: ACS352 5/8" x 2 1/4" or ACS366 5/8" x 2 1/2" Embossed "Small Pearl"



ACS264 1 1/16" x 5 1/4" Reeded / Fluted Reversible

ACS364 1 1/16" x 7 1/2" Reeded / Fluted Reversible

**ACS500** 1 1/4" x 5" Casing











**ROS490-275** 7/8" x 2 3/4' Beveled **Bullseye Rosette** 

**ROS490** 1 1/8" x 3 1/2" Beveled **Bullseye Rosette** 

osettes



1 1/8" x 4 1/4" Beveled Bullseye Rosette



PBV6 1 1/8" x 3 1/2" x 6" **Plinth Block** 




PB6 1 1/8" x 3 1/2" x 6" **Plinth Block** 

ACS266 Casing

## Compo Mouldings

**CROWN AND FRIEZE MOULDING** 



C1362V 3/4" x 3 1/4" Ribbed Crown



C1561Z 7/8" x 5 3/4" Ribbed Crown




**C8800P** 1" x 8" Palmette Frieze

#### **CHAIR RAIL**



**C5351Y** 3/4" x 3 5/8" Diamond Weave Chair Rail



C1470W 7/8" x 4 7/8" Leaf Crown



**C1762X** 1 1/8" x 7 3/4" Basket & Weave Crown



**C1625T** 7/8" x 6 1/4 Large "Acanthus" Leaf Frieze



Introducing our new line of composite mouldings. Incorporating intricate designs with traditional profiles, they offer many styles to suit any taste and decor. Made of hardwood with a compound overlay, these mouldings can be painted, stained and finished utilizing the same techniques as standard wood mouldings, and are installed using ordinary woodworking tools and methods.

Please ask for our additional compo moulding catalogue for a wider selection.

#### PEDIMENT



**CP350L** 1 13/16" x 3 1/2" "Lily" Pediment



**CS265U** 3/4" x 3 1/4" Acanthus Casing



**C5263V** 3/4" x 2 3/4" Ribbed Chair Rail

#### BASE MOULDING

CS276U 3/4" x 4" Acanthus Base





These flexible mouldings can be stained and painted to match real wood mouldings. Templates may be required to ensure a proper fit.

▶ Shown with C1602G





Dentil



Carved Egg & Dart



Sausage & Bead



Small Rope



#### Small Pearl



Large Pearl









Barrel & Bead



Large Rope



Egg & Dart Leaf & Dart

Pearl Egg & Dart Vine

ou can customize your moulding by choosing from our vast collection of different "embossings" available. Please see your representative for more details on how to customize your selection.

Acanthus Leaf



▲ C1762X and PED6



▲ ACD218 Crown with C5501R Crown Enhancer



▲ C1762X and PED6

#### Manufacturers of Fine rchitechtural Mouldings

Visit us online at www.formouldings.com TEL: 845-343-WOOD (9663) FAX: 845-343-0225



ACD225



▲ 1470 and PED6



▲ Chair Rail C5461A, Casing C3350E



POB 4680 Scotchtown, New York 10941